AND THE PARTY WON'T STOP! ARE EXTENDED NIGHTLIFE HOURS LINKED TO INCREASED ALCOHOL AND STIMULANT USE?

Larissa J. Maier, PhD

Monica J. Barratt, Jason A. Ferris, & Adam R. Winstock



NIGHTLIFE IN EUROPE

- Nightclubs close between 3 8 am
- Specific venues offer after hour events
- Recent increase of 24-hour permits
- Mostly unlimited alcohol sales at clubs
- Smoking in clubs mostly prohibited
- Established coalitions

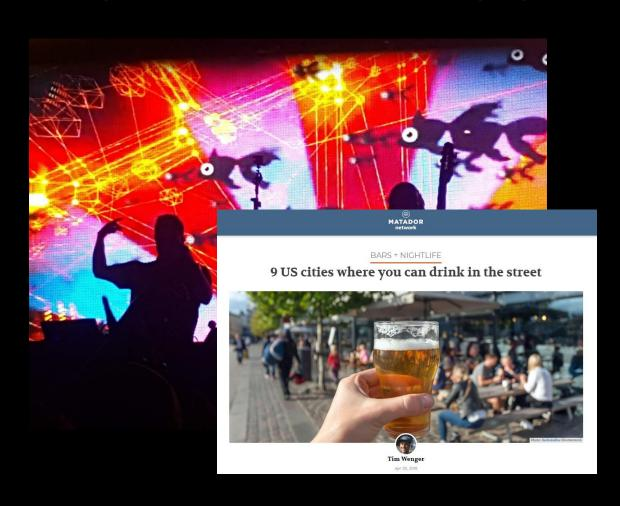




• Prohibition – Speakeasies

- Nightclubs close between 2 4 am
- After hour events are rare
- No 24-hour permits
- Last call (alcohol) at 2 am
- Zero tolerance smoking in clubs
- Lack of established coalitions

NIGHTLIFE IN THE U.S.



CONNECTING PEOPLE

Warnung: extrem hochdosierte XTC's

Logo	Donald Trump
Gewicht	441.6 mg
Grösse	9.2 x 12.2 mm
Dicke	5.1 mm
Bruchrille	Ja
Farbe	Lachsrot
Inhaltsstoffe	MDMA*HCI: 246.7 mg
Getestet in	Bern (DIB+), 08. Mai 2019



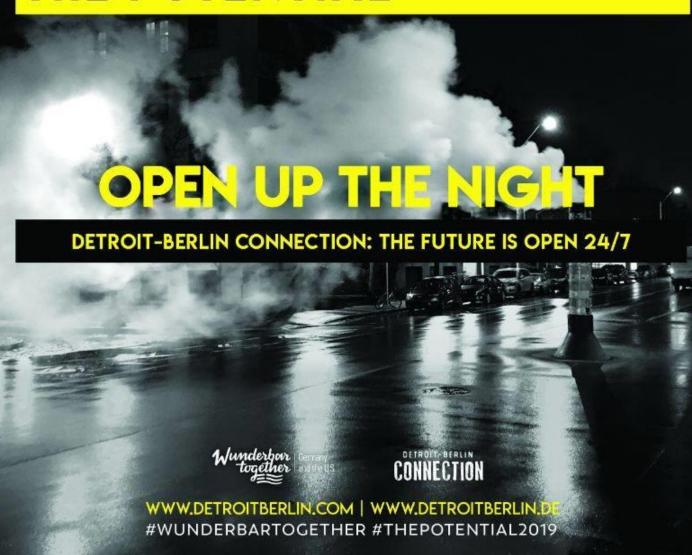


Saferparty.ch



DAYS OF SUBCULTURAL EXCHANGE FOR URBAN DEVELOPMENT

THE POTENTIAL





TIMING & CONTROL OVER USE



Scott Wiener ♥ @Scott_Wiener · 5 Std.

As we near Xmas, let's give the gift of great nightlife. Yesterday, I introduced SB 58, allowing 9 cities to extend nightlife to 4 am. Gov Brown vetoed the same bill this year, saying it'd lead to "mischief & mayhem." No, it won't. It'll lead to great nightlife. We won't give up.

Tweet übersetzen



23

 \Box

16

 \heartsuit

182



San Francisco, Oakland, Los Angeles, Sacramento, West Hollywood, Long Beach, Coachella (Riverside County), Cathedral City (Riverside County) and Palm Springs

STRONG OPPOSITION

Alcohol Justice: Senator Wiener Randomly Adds Fresno to His Zombie 4 a.m. Bar Bill, SB 58 English

NEW "Local Control" Video: 3rd Times the Harm - STOP SB 58

Research predicts 230% increase in alcohol-related fatalities, 179% increase in injuries from collisions in rush hours 5 a.m. & 9 a.m.

THE LATE NIGHT THREAT

. HARMS, AND COSTS OF EXTENDING BAR SERVICE HOURS



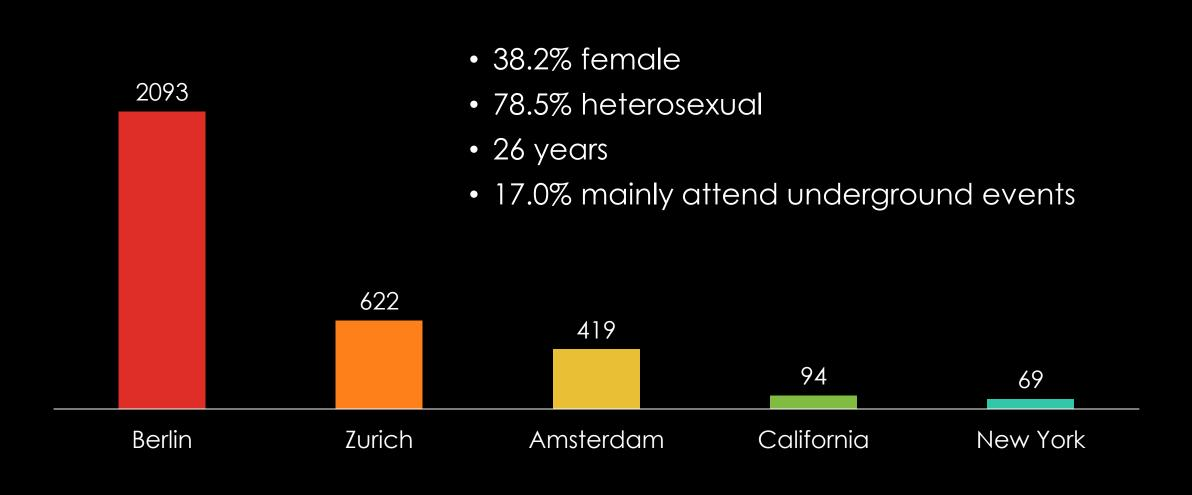
A report from California Alcohol Policy Alliance and Alcohol Justice June 2018

METHOD & RECRUITMENT

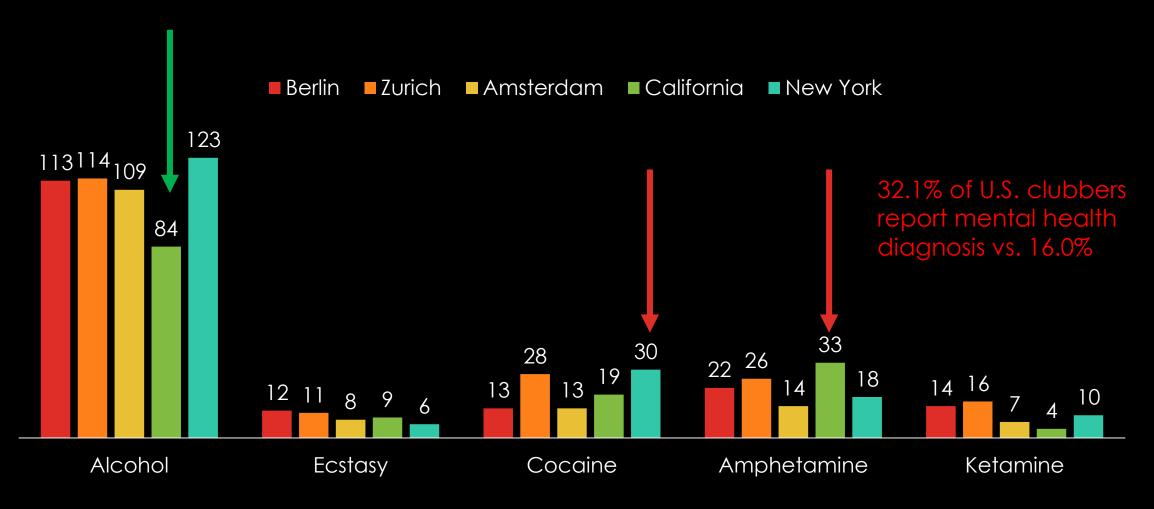
- Data from the Global Drug Survey 2018 were used to compare alcohol and stimulant use patterns among people who visited clubs in Berlin, Amsterdam, Zurich, California or New York at least monthly (N=3,297)
- Recruitment via social media, media partners, researchers, harm reduction organizations



SAMPLE CHARACTERISTICS



MEAN DAYS OF USE LAST 12 MONTHS



THE SCIENCE BEHIND NIGHTLIFE

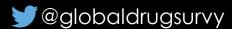
- Responsible drug use
- Quality over quantity
- New technologies
- Innovation
- Self-regulation vs. (state) control
- Creativity vs. business/industry
- Trust vs. doubt



LARISSA J. MAIER, PHD

Larissa.maier@ucsf.edu FNSNF





#WUNDERBARTOGETHER #KNOWYOURDRUGS #GDS2019